
547H-EN-(817)

VISUAL IDENTITY GUIDELINES: ROTARY'S PROGRAMS FOR YOUNG LEADERS





Visual Identity Guidelines: Rotary's Programs for Young Leaders 15 August 2017

Aligning our visual guidelines to bring our programs for young leaders closer to Rotary.

Web/Email

Tablet/Mobile

rgb

Sky Blue

.png

Interact is a club for youth ages 12-18 sponsored by Rotary clubs that promotes leadership and service.	Interact Signature	Interact Simplified Signature
The Interact signature consists of the Interact wordmark (Interact name) + the Mark of Excellence (Rotary wheel) in Sky Blue.	Interact Wordmark Rotary Wheel	
Sky Blue - color formulas: PMS 2202C C96 M0 Y6 K0 PMS 2202U C94 M0 Y6 K0 Hex #01b4e7 R1 G180 B231	Interact	Interact 🛞
	Full Color	One Color
	Positive (for light or white backgrounds)	100% white (reversed)
What logo format do I use for: Print .eps spot or cmyk Embroidery .eps spot or cmyk Silkscreen .eps spot or cmyk Word Doc (Print) .png rgb PowerPoint .png rgb Digital:	Interact	Interact

Sky Blue

100% black

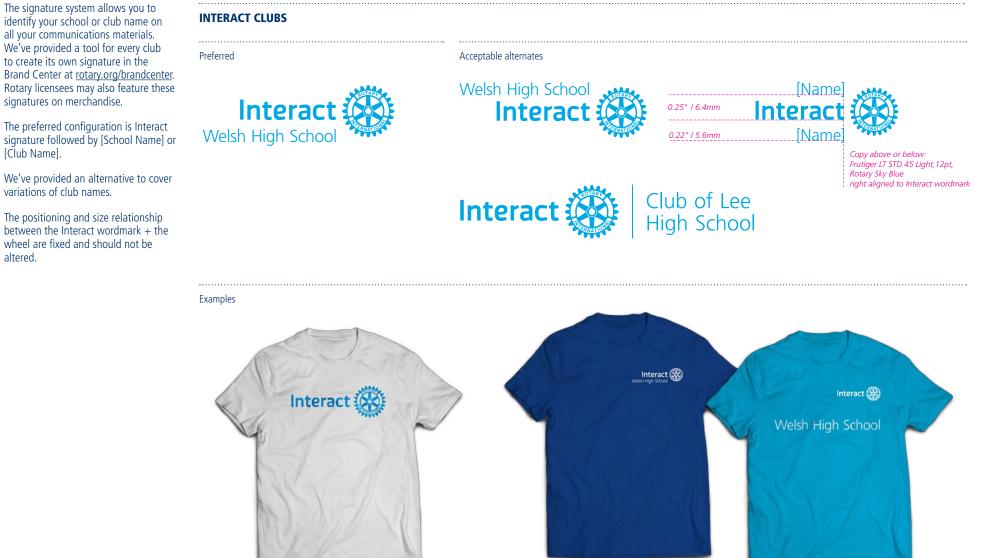


.....

Signature System Interact

Visual Identity Guidelines: Rotary's Programs for Young Leaders

15 August 2017



We've provided a tool for every club to create its own signature in the Brand Center at rotary.org/brandcenter. Rotary licensees may also feature these

The preferred configuration is Interact signature followed by [School Name] or [Club Name].

variations of club names.

between the Interact wordmark + the wheel are fixed and should not be altered.

PMS 214C

Rubine RedU

Hex #d91b5c

Print

Embroidery

Silkscreen

PowerPoint

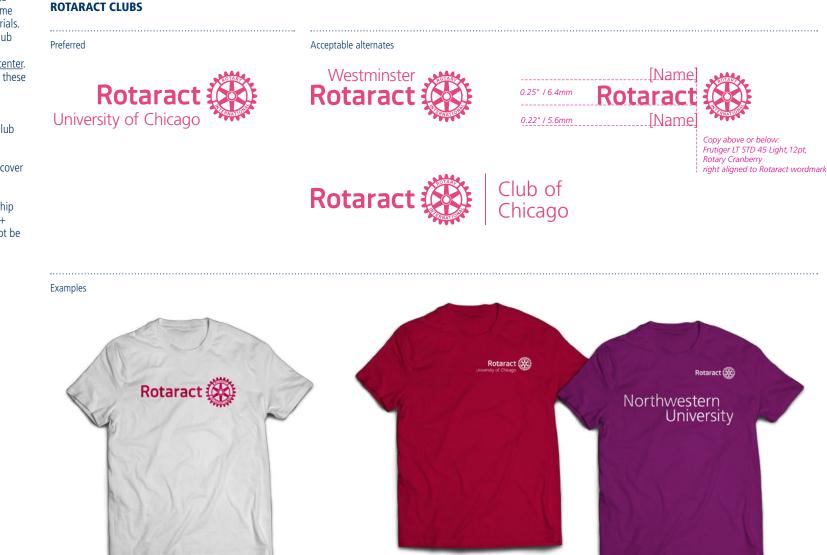
Tablet/Mobile

Digital: Web/Email 15 August 2017

Rotaract is a Rotary club partner **Rotaract Simplified Signature Rotaract Signature** for young leaders ages 18-30 that promotes leadership and service. The Rotaract signature consists Rotary Wheel of the Rotaract wordmark + Rotaract Wordmark the Mark of Excellence (Rotary wheel) in Cranberry. Rotaract **Cranberry** - color formulas: Rotarac C0 M100 Y22 K0 C0 M100 Y22 K0 R217 G27 B92 **Full Color One Color** Positive (for light or white backgrounds) 100% white (reversed) What logo format do I use for: spot or cmyk .eps 🗄 .eps : spot or cmyk Rotaract Rotarac .eps spot or cmyk Word Doc (Print) .png rgb rgb .png ,png rgb Cranberry Cranberry 100% black Rotarac

Signature System Rotaract

Visual Identity Guidelines: Rotary's Programs for Young Leaders 15 August 2017



The signature system allows you to identify your club or university name on all your communications materials. We've provided a tool for every club to create its own signature in the Brand Center at <u>rotary.org/brandcenter</u>. Rotary licensees may also feature these signatures on merchandise.


The preferred configuration is Rotaract signature followed by [Club Name] or [University Name].

We've provided an alternative to cover variations of club names.

The positioning and size relationship between the Rotaract wordmark + the wheel are fixed and should not be altered.

Logos Clear Space and Minimum Sizes for Print

Visual Identity Guidelines: Rotary's Programs for Young Leaders 15 August 2017



What logo format do I use for:

5		
Print	.eps	spot or cmyk
Embroidery	.eps	spot or cmyk
Silkscreen	.eps	spot or cmyk
Word Doc (Print)	.png	rgb
PowerPoint	.png	rgb
Digital: Web/Email Tablet/Mobile	.png	rgb

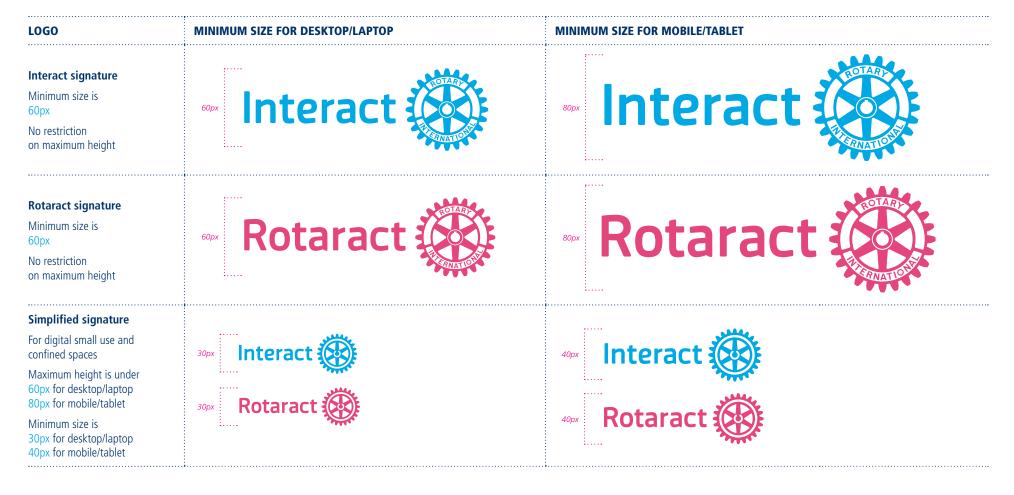




Clear space — that is, the space surrounding the logo — is equal to the height of the capital "I" for Interact and "R" for Rotaract in the wordmark.

Logos Clear Space and Minimum Sizes for Digital

Visual Identity Guidelines: Rotary's Programs for Young Leaders 15 August 2017



CLEAR SPACE



Clear space for logos is equal to the height of the lowercase "c" in the Interact and Rotaract wordmarks.

Signature System Rotary Youth Exchange

Visual Identity Guidelines: Rotary's Programs for Young Leaders 15 August 2017

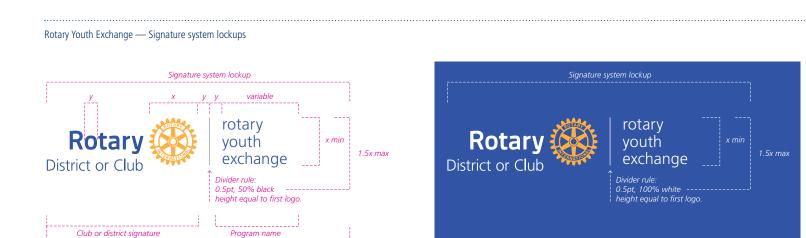
Lockups may be used in smaller applications, such as digital, confined spaces, or embroidery, to show a relationship between Rotary and Youth Exchange. This consists of the district or club signature in conjunction with the program text, which can be styled in any of our official fonts.

For more details, see our complete guidelines in the Brand Center at rotary.org/brandcenter.

Use the simplified Rotary club or


district signature when creating

embroidery.



Examples





Signature System Rotary Youth Exchange

Visual Identity Guidelines: Rotary's Programs for Young Leaders 15 August 2017

You can create a unique look for your club, district, or multidistrict Rotary Youth Exchange program. This consists of the club or district signature along with a graphic or text treatment as seen in the examples to the right.

In applications such as T-shirts, pins, brochures, and other promotional materials, the graphic or text treatment of the program name should be big and bold and close to the district or club signature.

Create your club or district signature in the Brand Center at rotary.org/brandcenter.



Signature System Rotary Youth Leadership Awards (RYLA)

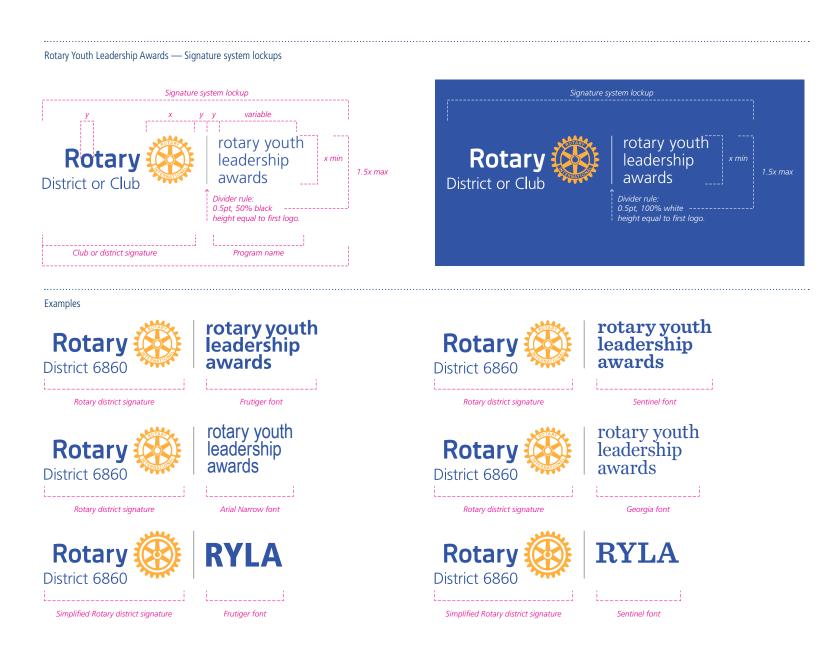
Visual Identity Guidelines: Rotary's Programs for Young Leaders 15 August 2017

Lockups may be used in smaller applications, such as digital, confined spaces, or embroidery, to show a relationship between Rotary and RYLA. This consists of the district or club signature in conjunction with the program text, which can be styled in any of our official fonts.

For more details, see our complete guidelines in the Brand Center at rotary.org/brandcenter.

Use the simplified Rotary club or district signature when creating

embroidery.



Signature System Rotary Youth Leadership Awards (RYLA)

Visual Identity Guidelines: Rotary's Programs for Young Leaders 15 August 2017

You can create a unique look for your club or district RYLA program. This consists of the club or district signature along with a graphic or text treatment as seen in the examples to the right. Both the full name of the program (Rotary Youth Leadership Awards) and the acronym (RYLA) are acceptable for use in graphics and text treatments.

In applications such as T-shirts, pins, brochures, and other promotional materials, the graphic or text treatment of the program name should be big and bold and close to the district or club signature.

Create your club or district signature in the Brand Center at rotary.org/brandcenter.



CONTACT INFORMATION

Inquiries

For general questions or questions about purchasing/downloading Pantone[™] color swatches or recommended typefaces: graphics@rotary.org

Licensing inquiries

For manufacturers/distributors interested in selling or distributing Rotary emblem merchandise and Rotary clubs wishing to sell Rotary emblem merchandise for fundraising purposes: rilicensingservices@rotary.org